

# TheraCem Self-Adhesive **Resin Cement**

# EDITOR'S CHOICE

#### **RATING SYSTEM:**

Excellent + + Very Good Good

Bisco www.bisco.com



**"GREAT FOR** ZIRCONIA CROWNS.

**PREP BEFORE** 

CEMENTATION."

**NO EXTRA PRODUCTS TO APPLY OR TO** 

#### Description

TheraCem Self-Adhesive Resin Cement is a self-etching, self-adhesive, calcium- and fluoride-releasing, radiopaque, dual-cured resin cement. The cement is automixed and dispensed in tips. It requires no etching, priming or bonding of the prepared surfaces and offers a strong bond to zirconia. The cement can be tack cured for 2 to 3 seconds for easy cleanup and removal of excess cement. TheraCem Self-Adhesive Resin Cement is available in a natural shade in dual-syringes (8 g) together with mixing, intraoral and root canal tips.

#### Indications

- Metal and resin crowns, bridges, inlays, onlays (includes porcelain-fusedto-metal, composite-to- metal, resin-based composite/composite-ceramic hybrid)
- Porcelain and ceramic crowns, inlays, and onlays (includes alumina and zirconia)
- Metal (prefabricated or cast) and non-metal/fiber endodontic posts
- Implant-supported restorations
- Orthodontic appliances (brackets)

#### **Unique Features**

- Calcium- and fluoride-releasing.
- No preparation of surfaces is required
- Store at room temperature.
- Automix delivery system.

## Consultants' Comments

- "Excellent cement and super easy to use."
- "It tack cured quickly. Clean-up was perfect and there was no sticky residue."
- "The simplicity made it a pleasure to use. . I like not needing the steps of etching/ bonding, as well as the product's consistency."
- "Super thin viscosity and film thickness made it easy to dispense and spread along margins."
- "I liked the calcium and fluoride release."
- "No post-operative sensitivity."
- "It was too opaque or creamy for some cases."

### **Clinical Tips** Work guickly after placing the material in the restoration.

- Tack cure is fast. Don't tack cure for more than 3 seconds as the cement will become difficult to remove.
- Use a micro brush to distribute the cement.
- Make sure you clean the substrate with alcohol after try-in.

TheraCem Cure

## **Evaluation Highlights**

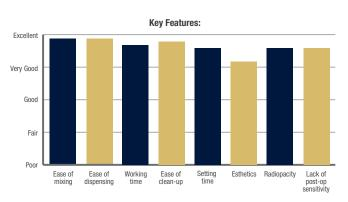
TheraCem Self-Adhesive Resin Cement was evaluated by 34 consultants, with a total of 596 uses.

- Easy to use.
- Easy clean-up.
- One-step cementation.



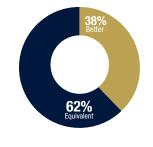


Radiopaque.

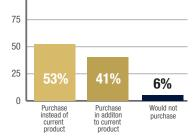


100

**Compared to Competitive Products:** 







#### www.dentaladvisor.com